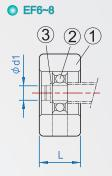
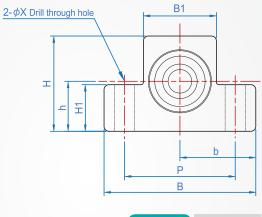
## Support side EF

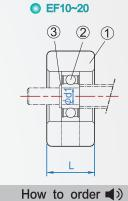


## $2-\phi X$ Drill through hole B1 $\phi$ Y Saddle bore Deep Z Ξ 4 b В









## ■ Constitute parts

Number	Parts name	Quantity
1	Bearing chock	1
2	Bearing	1
3	C Type Retaining Ring	1

Material	Finish
S45C	Black oxide

		1					
EF	-	6	-	$\Box$			
TYPE		No.					
Choose a bearing							
Deep groove ZZ made in Japan ZJ							
Deep groove ZZ made in Taiwan ZT							

$\emptyset$														Unit : mm
No.	. d1	L	В	Н	b ±0.02	h ±0.02	В1	H1	Р	Х	Υ	Z	Bearing	C Type Retaining Ring
6	6	12	42	25	21	13	18	20	30	5.5	9.5	11	606ZZ	S6
8	6	14	52	32	26	17	25	26	38	6.6	11	12	606ZZ	S6
10	8	20	70	43	35	25	36	24	52	9			608ZZ	S8
12	10	20	70	43	35	25	36	24	52	9			6000ZZ	S10
15	15	20	80	49	40	30	41	25	60	9			6002ZZ	S15
20	20	26	95	58	47.5	30	56	25	75	11	—	—	6204ZZ	S20

Corresponding screw & bearing please refer to 2-19 page.

